










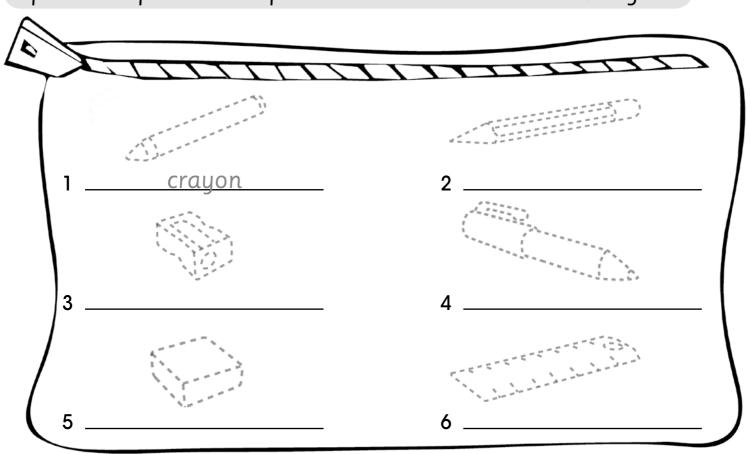
4 a green school bag

5 a red computer

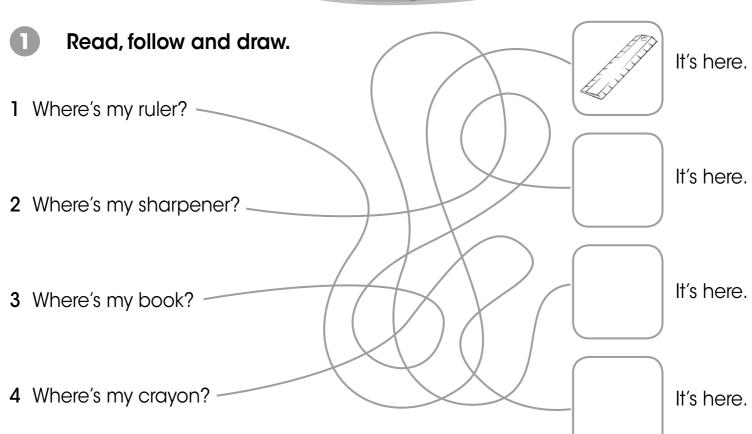


2 Trace and write.

pencil pen sharpener rubber ruler crayon

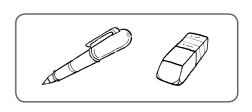




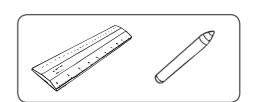


2 Talk Partners Choose and write a conversation. Act out.

Oh no! Where's my \_\_\_\_\_?



And where's my \_\_\_\_\_?




It's here, too. Look!



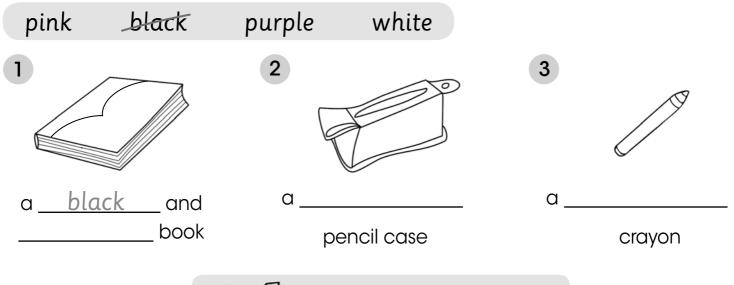


### After you read


Remember the story. Look and number.



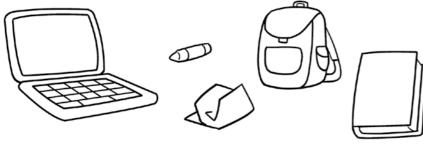
2 Colour the objects in the story. Write.




# Listen and tick (/). CDI 19



#### Read and draw.



- 1 Put the book on the shelf.
- 2 Put the computer on the desk.
- 3 Put the paper in the bin.
- 4 Put the school bag under the chair.
- 5 Put the crayon in the cupboard.







### 1 Lesson 5 Phonics

Write and say.


# Toby's tongue twister




Colour the words that begin with `r'. Say.



3 Talk Partners Play Fast finger! in pairs.



<u>Play Fast finger!</u>: Pupils play with their Talk Partner. Pupil A says a word and Pupil B points to the picture as quickly as possible. They swap roles and repeat. They continue playing until they have found all the words.





## Listen and number. Say.

Teacher



We sing songs.



We listen to the head teacher.



We clap our hands.



We play music.



### Think about your culture



What do you do at school?

2	Read and tick (🗸). Draw and sa	Ι <b>У</b>
	(me) Read and nek (v). Diaw and 30	


1 I listen to the head teacher.		
2 I play music.		
3 I sit on the floor.		
4 I sing songs.		

### After you read


- Read and number.
- 1 Listen to others.
- 2 Put your hand up to speak.
- 3 Work quietly.
- 4 Sit down on your chair.
- 5 Walk in the classroom.
- 6 Tidy up your things.



Text type: **A classroom poster** 



2 Look and colour the good children.






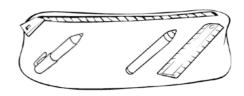


What's missing? Look, draw and write.


pen ruler sharpener crayon




1 Where's my <u>ruler</u>?



2 Where's my \_\_\_\_\_\_\_




3 Where's my \_\_\_\_\_\_



4 Where's my \_\_\_\_\_?

2 Match and write.

shelf pencil desk pencil case school bag computer



1 Put the <u>pencil</u> in the <u>\_\_\_\_\_</u>

2 Put the \_\_\_\_\_ on the \_\_\_\_\_

**3** Put the \_\_\_\_\_ under the \_\_\_\_

3



progress Use your traffic light. Listen to the teacher and point.

Key for Activity 3: 1. I can say the names of classroom objects. 2. I can ask Where's my pen?
3. I listen to the teacher and my friends. 4. I put my hand up to speak. 5. I tidy up my things.



What's missing in the school bag? Listen and circle.















2











3











4















What's in your school bag?



Read and tick (/). Draw, point and say.

1 book



2 snack



3 pencil case



4 water



5 ruler









L	.ook	Сору	Cover and write
1	book		
2	pen		
3	rubber		
4	pencil		
5	> ruler		
6	crayon		
7	sharpener		
8	, computer		
9	school bag		
10	pencil case		

