# PREVIEW

#### **UNITS 1-2**

# COMMUNICATIVE AIMS LEARNING HOWTO ...

- 1 Talk about possessions
- 2 Tell the time
- 3 Describe places
- 4 Talk about your family
- 5 Describe people
- 6 Talk about ability
- 7 Give instructions



**Possessions** 

Numbers

**Family** 

Prepositions of place

Months

Colours

Clothes

Music

Phone calls and messages

- Match the pictures (A–F) with six items in the Topics and Vocabulary box.
- 2 Put the words into categories.

**Clothes** 

**Family** 

Music

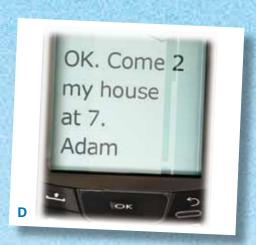
brother a sister plano C sister plano C sister plant to the plant to t





My mother is on the right.










4 0 1.07 Listen to extracts 1–3 from Units 1 and 2. Match them with these topics.

- A A family
- B A place
- C A band



She has a long scarf round her neck.

5 Do the questionnaire with three other students. Tell another group the answers.





Four is the only number in English that has the same number of letters as its meaning.



- 1 What's her surname?
- 2 What's in her bag?
- 3 What's in her wallet?

Your response What's in your bag?

#### 4 PRONUNCIATION

O 1.09 Listen and repeat the alphabet.

A B C D E F G H I J K L M N O P Q R S T U V W X Y Z

A H J K B C D E G P T V F L M N S X Z I Y O O U W R

Now listen and write five words.

#### **5** SPEAKING

Point at the people in the photo on pages 6–7. Ask and answer.

A What's his/her name?

В \_

A How do you spell it?

В \_\_\_\_\_

**Extension** Point at students in your class, and ask and answer the same questions.

#### **6** VOCABULARY

O 1.10 Match the words with the pictures.

# Then listen and check. Word bank Possessions an alarm clock an MP3 player a bottle of water a packet of tissues a calculator a passport a comb a pen a digital camera a photograph an ID card a ticket a key an umbrella a mobile phone a wallet 3











11

#### 7 LISTENING

🚺 🖽 Listen. What is in Adam's bag?

#### 8 SPEAKING

Touch the pictures in exercise 6. Ask and answer.

- A What's this?
- B It's a/an \_
- A How do you spell it?

Now point at things in your classroom. Ask and answer.

- A What's that called?
- B It's a/an \_\_\_\_\_.
- A How do you spell it?

#### 9 WRITING

Write sentences about your three favourite things.



**Extension** Ask other students about their favourite things.

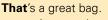
What are your three favourite things?

#### **LANGUAGE WORKOUT**

Complete.

#### this/that

This is my favourite bag. What's \_\_\_\_\_ in English?



\_\_\_\_'s my rucksack over there.







#### Indefinite article + singular nouns

a bag an alarm clock an ID card **a** passport

#### ► Answers and Practice

Language File page 114



#### 1.12 Read the dialogue. What is Katya pointing at?

MR WARD Right, here are maps of Brighton for our visitors,

and these are copies of the programme for today.

Katya Thank you very much. Emily, where are we on

the map, please?

EMILY We're near the beach, here, next to the Royal

Pavilion – this building here.

Katya Wow, it's beautiful! How old is it?

Emily I think it's about 200 years old.

Katya Oh! And look at all those bicycles!

EMILY Yes, it's the London to Brighton Bike Ride today

- with 25,000 people.

and ...

ADAM Great! It's twenty-five past twelve now!

Katya Excuse me, Mr Ward, when's the welcome party?

Mr Ward It's on the programme – the party is at quarter to

seven tonight. OK? Now, lunch everyone?

Adam Yes, please!

#### STUDENT EXCHANGE

#### Today's programme

12.30 Welcome lunch

1.55 School visit

2.15 Film of Brighton

3.00 Tour of the city

6.45 Welcome party

8.30 Disco

#### **3** AFTER READING

True or false? Correct the false sentences.

- 1 The students are in the Royal Pavilion.
- 2 The Royal Pavilion is two thousand years old.
- 3 The number of people in the Bike Ride is about twenty thousand.
- 4 Lunch is at 12.30.
- 5 The welcome party is at 7.15.

**Your response** Which is the best activity on the programme?

#### 4 VOCABULARY

Complete.

Wc	ord Bank Nu	umbers	
20	twenty	80	eighty
21	twenty-one	90	
25		100	a/one hundred
30	thirty	200	two hundred
40	forty	500	
50	fifty	1,000	a/one thousand
60	six	2,000	thousand
70	seven	10,000	

O 1.13 Now listen and check. Repeat the numbers.

#### **5** PRONUNCIATION

O 1.14 Listen and write the numbers you hear.

thirty

30

# 0

#### **6** LISTENING

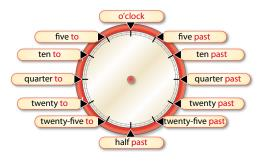
O 1.15 Listen and match the watches with the people.

Jake Katya Adam Emily



Now listen and write the times you hear.

#### 1 12.40



#### 7 SPEAKING

Ask and answer questions about the times on the watches.

A Jake, what time is it, please?

B It's half past twelve.

Now look at the Student Exchange programme on page 14. Ask and answer.

A When's the welcome lunch?

B It's at half past twelve.

#### 8 READING

Look at Famous Places and match the photos with the descriptions 1–4. Then listen and check.

Now ask and answer.






Language File page 115

#### 9 WRITING

Write a description of three buildings in your country. What are their names? Where are they? How old are they?

**Extension** Read out your descriptions, but don't say the names of the buildings. Can other students guess what they are?

# Famous Places



- 1 It's in Egypt next to the River Nile. It's 3,200 years old.
- 2 It's in the centre of Istanbul in Turkey. It's 1,500 years old.
- 3 It's near Delhi in India. It's 370 years old.
- 4 It's on a mountain in Peru. It's 550 years old.

#### **LANGUAGE WORKOUT**

Complete.

these/those

Singular this th\_t Plural th\_se those

#### Plural nouns

+ s bicycles maps visitor\_\_ year\_\_

+ es addresses watch\_

- y + ies city - cities copy - cop\_\_ party - part\_\_

Irregular person – people

#### **▶** Answers and Practice

Language File page 114

# When's your birthday?

Talking about your family

Possessive adjectives

#### 1 OPENER

Find the pairs in the Word Bank.

#### Word Bank Family

brother daughter father grandfather grandmother husband mother sister son wife

brother

sister

#### 2 READING

Read the description of Katya's family. Match the names with the people in the photo.

### Katya Petrova

back to album



< prev

my family

next >

This is a photo of my family. My mother is on the right – her name is Valentina. It's her fortieth birthday today. I can't believe she's 40! The man next to Mum is my father. His name is Maxim and he's 42. My sister Anna is on the left and she's 18. The boy in the orange T-shirt is my brother – he's called Dima. The two people in the centre are my grandparents, Vera and Mikhail. Mum is their daughter. I'm not in the picture – I'm the family photographer!

submit caption

#### 3 AFTER READING

Match the questions with the answers.

- 1 How old is Valentina?
- 2 Is her birthday today?
- 3 Are Katya and Anna sisters?
- 4 Is Dima the boyfriend of Anna?
- 5 Is Katya the daughter of Dima?
- 6 What is the name of the grandmother?
- 7 Who is the son of Maxim and Valentina?
- 8 Who is the family photographer?
- a No, she's his sister.
- b She's 40.
- c Dima.
- d Katya.
- e No, he's her brother.
- f Yes, they are.
- g Vera.
- h Yes, it is.

Your response What are the people in your family called?

#### **4** VOCABULARY

Match the numbers with the words.

#### Word Bank Ordinal numbers

 1st
 2nd
 3rd
 4th
 5th
 6th

 7th
 8th
 9th
 10th
 11th

 12th
 13th
 14th
 15th
 16th

 17th
 18th
 19th
 20th
 21st

 22nd
 30th
 31st
 40th

twelfth thirtieth eighth third nineteenth seventh twenty-first tenth first fourteenth sixth fortieth fifteenth twenty-second fourth second twentieth seventeenth eleventh thirty-first sixteenth ninth fifth thirteenth eighteenth

1.18 Listen and check. Repeat the numbers.



#### **5** PRONUNCIATION

O 1.19 Listen and mark the stress.

#### Word Bank Months of the year

January February March April May June July August September October November December

**■** January

Now listen again and repeat.

#### **6** LISTENING

1.20 Listen and write the birthdays.

' 21st August

#### **7** SPEAKING

Ask other students questions about their families.

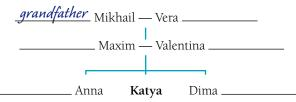
How old is your father?

When's his birthday?


#### 8 WRITING

Complete Katya's family tree.

#### The Petrova Family



**Extension** Draw a family tree for another student.













Now point at the people. Ask and answer.

When's his birthday?

It's on the twenty-first of August.

When's your birthday?

#### ► Answers and Practice

Language File page 115

## **Personal information**

## NE

## WELCOME TO THE NEW FRIENDS INTERNATIONAL WEBSITE

Home

New Friends International

**Exchanges** 

Programme

Photos

Noticeboard

Chatroom

Hi! I'm Teresa
Navarro and I'm from
Valencia in Spain.
Here's a picture of
Valencia – it's a great
city. I'm 15 years old
and my birthday is
in April – it's on 22nd
April. Rihanna is my
favourite singer.





Hello, I'm Pierre. My surname is Dubois and I'm from Geneva in Switzerland. Here's a picture of Geneva – it's very beautiful. I'm 14 years old and my birthday is on 2nd September. My favourite singer is Beyoncé.

Hi everyone. I'm
Katya Petrova and
I'm Russian, from
Moscow. It's a great
place – here's a
picture. I'm 15 and
my birthday is on
20th February. My
favourite singer is
Mika.



#### 1 OPENER

Guess: Where are the places in the photos?

#### **READING**

2 0 121 Complete the guestions with How, What, Where, When, Who. Then read the information on the New Friends International website and answer the questions for Teresa, Pierre and Katya.

1 \_\_\_\_\_ is her/his surname? 2 \_\_\_\_\_ is her/his nationality? 3 \_\_\_\_\_ is she/he from? 4 \_\_\_\_\_ old is she/he? 5 \_\_\_\_\_ is her/his birthday?

6 \_\_\_\_\_ is her/his favourite singer?

3 Here are Jake's answers to the questions in exercise 2. Match the questions with the answers.

11th March Washington DC Turner Jay-Z 14 American



#### 4 LISTENING

1.22 Listen to Emily and Adam and complete.



First name Adam Surname **Nationality** Age **Birthday Favourite** singer

#### **5** SPEAKING

Interview three other students and complete this form for them.



What's your ...? How old are you?

#### **6** WRITING

Look at the information about Teresa, Pierre and Katya on the website. Use the interviews in exercise 5 to write sentences about three students.

Her name is ...

#### **LEARNER INDEPENDENCE**

O 1.23 Classroom English: Listen and repeat.

> What's this/that? What's it called? What's the English word for ...? What's ... in English? How do you spell it? Sorry, I don't understand. How do you pronounce F-E-B-R-U-A-R-Y? What does ... mean?

8 Start a vocabulary notebook with these sections.

> Telling the time Family Months of the year Classroom English



O1.24 Phrasebook: Find these useful expressions in Unit 1. Then listen and repeat.

> Hello. Hi. Sorry? Oh, I see. Guess! OK. Right! Thank you very much. Wow! Great! Excuse me. Yes, please.

Now write a three-line dialogue using one or more of the expressions.

- A Excuse me, what's your name?
- B Angelina Jolie.
- A Wow! It's nice to meet you.

# Inspiration EXTRAL



International words in English

How many of these words can you see on signs in your town?



#### **SKETCH** Back To Front

- O 1.26 Read and listen.
  - Excuse me. A
  - В Yes?
  - A What time is it, please?
  - It's nine past twenty.
  - A Sorry? Nine past twenty?
  - **B** Yes, that's right. Nine past twenty.
  - A Oh. And what month is it, please?
  - **B** Month? It's Lirpa, of course.
  - A Sorry, I don't understand. What does Lirpa mean?
  - **B** Lirpa? It's the month next to Yam.
  - A Oh! Where are you from?
  - **B** Here, of course.
  - **A** And where's here?
  - **B** Where we are now. Here is here and there is over there.
  - A And what's here called?
  - Kcab.
  - A Sorry, how do you spell that?
  - В T-H-A-T.
  - **A** No, the name of this place.
  - В K-C-A-B.
  - What? A
  - Kcab. Here everything is back to front!

Now act out the sketch in pairs.



#### **REVISION**

**LESSON 1** Write the names of these things. Use a/an.

A a bottle of water





**LESSON 2** Write the times.

A It's half past three.





LESSON 3 Look at the photo of Katya's family on page 16. Write about all the people in the photo.

That's her sister on the left. Her name is Anna and she's 18.

**LESSON 4** Write sentences about Emily and Adam using the information in exercise 4 on page 19.

<u>Emily</u>

Her surname is Fry.

#### **EXTENSION**

LESSON 1 Write the names of things in your bag.

LESSON 2 Write questions and answers about famous places in your country.

Where's the Colosseum? It's in the centre of Rome. How old is it? I think it's about 2,000 years old.



Find a photo of your family. Write about all the people in the photo, and give their names and ages.

That's my mother on the right. Her name is ...



LESSON 4 Look at the information about Pierre and Katya on page 18. Write similar information about your best friend.

My best friend is called ...

#### **YOUR CHOICE!**

#### **HOW DO YOU SPELL IT?**

- Work in pairs.
- Ask each other to spell words from Unit 1.
  - A How do you spell 'bicycle'?
  - B B-I-C-Y-C-L-E.
  - A That's right!

#### COUNT AND CLAP

- Work in a small group.
- Choose a number from 3–10, for example 5. Start counting round the group, but when you get to 5, 10, 15, 20, etc, don't say the number clap your hands or snap your fingers instead:

1 2 3 4 clap 6 7 8 9 clap 11 12 13 14 clap ...

# 1 Culture



#### 2 LISTENING

Listen and complete the country boxes with this information.

#### **Population**

8 million 22 million 34 million 46 million 82 million 111 million 142 million 193 million 310 million 1,340 million

#### Languages

Chinese English French German Italian Portuguese Russian Spanish

#### **3** PRONUNCIATION

O 1.28 Listen and repeat the countries and languages.

Mark the stress.

■ Australia

#### 4 SPEAKING

Ask and answer questions about the countries.

What's the capital of Germany?

What's the population of Russia?

What are the main languages in the USA?



#### **5** LISTENING

O 1.29 Listen and say where the music is from.



It's Mexican.

#### 6 WRITING

Write about five of the countries.

The capital of Australia is Canberra and the population is 22 million. The main language is English.

#### 7 MINI-PROJECT Countries around the world

Work with another student and find out information to complete boxes for five more countries.

# COUNTRY Capital \_\_\_\_\_ Population \_\_\_\_ million Main language(s) \_\_\_\_\_

Now join other students and put your information together.

# She has a lovely smile

Describing people have: affirmative

#### **1** OPENER

Look at the magazine article and find these colours.

#### Word Bank Colours

black blue brown green grey orange pink purple red white yellow

#### 2 READING

Read Teenagers around the world and match the paragraphs 1–5 with photos A–E. Then look at the flags. Which countries are the people from?

#### 3 AFTER READING

True or false? Correct the false sentences.

- 1 Laxmi has a red sari.
- 2 Daniel has black shoes.
- 3 Kumiko has blue hair.
- 4 Laxmi's and Hanna's flags have three colours.
- 5 The boys with hats have black trousers.
- 6 Daniel's flag has five colours.

Your response What do you think of the clothes in the photos?



#### **4** VOCABULARY

What are the three people wearing? Choose from these words.

#### Word Bank Clothes

cap hat jacket jeans pullover sandals scarf shirt shoes shorts skirt socks top trainers trousers



a shirt.

I think number 2 is a pair of trousers.

O 1.31 Listen and check.

#### 5 LISTENING

1.32 Listen and complete the chart.

	Teresa	Pierre	Katya	Jake
cap				
jacket	1			
pair of jeans	3			
pullover				
shirt				
pair of shoes				
skirt				
top				
pair of trainers				

Now talk about the students' clothes.

Teresa has a jacket and three pairs of jeans.

**Extension** Play Who is it? Describe people in the photos on page 24.

She has red trousers and a purple top.

Hanna!

#### **6** PRONUNCIATION

O 1.33 Listen and repeat.

/ <mark>ð</mark> / they	/ <mark>θ</mark> / think
there	three
then	thanks
father	birthday
clothes	fourth

Now listen and write these words under they or think.

brother mother month thing third those

#### **7** SPEAKING

1.34 Look at the picture and listen. Identify these stars.

Tara Tress Oscar Oldman Rosie Raven Peter Punk Holly Hyde Max Minster



Now describe the stars.

Which one is Tara Tress?

She has long blonde hair and blue eyes.

#### 8 WRITING

Write a paragraph of an email to a new friend describing yourself and people in your family.

I have red hair and green eyes. My brother has ...

#### LANGUAGE WORKOUT

Complete.

#### have

Affirmative

I/you/we/they **have**They \_\_\_\_\_ black trousers.
he/she/it **has**He \_\_\_\_\_ a football.
She \_\_\_\_ long blonde hair.

#### **▶** Answers and Practice

Language File page 115



1.35 Read the dialogue and find five different languages.

Emily Here's your room.

Teresa It's really nice, Emily. And what's this? Can you play the saxophone?

EMILY Yes, I can. ... How's that?

Teresa Fantastic! I can't play an instrument, but I can sing. What other instruments can you play?

EMILY I can play the guitar and the piano – but not at the

same time as the sax!

Teresa Great – we can have a two-girl band. We can sing in lots of languages – English, Spanish, German ...

EMILY Oh dear, I can speak French and a little Italian, but I can't speak Spanish or German.

Teresa Never mind! I can sing in Spanish and you can sing in English.

EMILY OK. Now can I help you with anything? Any

TERESA Yes, it's silly, but I can't find the light switch.

EMILY It's over here behind the door. See? Teresa No, I can't see! Now it's dark!

#### **3** AFTER READING

Match the questions with the answers. There is one wrong answer.

- 1 Who can't play an instrument?
- 2 Can Emily and Teresa speak English?
- 3 Who can't speak Spanish?
- 4 Who can speak French?
- 5 Where's the light switch?
- a Yes, they can.
- b Emily can.
- c Emily can't.
- d It's behind the door.
- e Teresa is silly.
- f Teresa can't.

Your response Can you play an instrument?

#### 4 PRONUNCIATION

O 1.36 Listen and repeat.

Weak form: /kən/ She can play the guitar. Who can speak French? Strong forms: /kæn/ and

/ka:nt/ Yes, I can. No, I can't.

I can't play the guitar.

#### Now listen and decide: weak or strong?

- 1 We can sing in lots of languages.
- 2 I can't see.
- 3 Yes. I can.
- 4 What can you play?

#### 5 SPEAKING

Do the Life Skills Questionnaire. Then compare your answers with two other students.

#### **Extension** Play Find someone who can ...

. Ask other students the questions in the Life Skills Questionnaire. The winner is the first with 12 Yes, I can answers.

# LIFE SKILLS QUESTIONNAIRE

How are your twenty-first century life skills?



Can you programme a



Can you send photos from a mobile?



3 Can you burn a CD?



Can you create a web



Can you download music?



6 Can you use a social networking site?

#### And how are your other life skills?



Can you mend a bicycle puncture?



Can you cook a meal?



9 Can you iron a shirt?



(10) Can you run a kilometre in five minutes?



2 Can you ride a horse?

#### **6** WRITING

Music

Make your own Life Skills Questionnaire about these topics.

Memory tell jokes? remember people's names?

> remember dates and places? sing? read music? dance?

draw a picture? paint a wall? make a cake? Hands

sew on a button?

lift 20 kilos? swim 100 metres? Strength

walk on your hands?

Now give your questionnaire to five students. Write a paragraph about the answers.

**Extension** Complete your own Life Skills Questionnaire for a member of your family. Are their answers the same as yours?

#### **LANGUAGE WORKOUT**

underwater?

#### Complete.

can and can't

**Affirmative** 

Negative

I can play the guitar. I can't speak Spanish. She \_\_\_\_\_ sing. She \_\_\_\_\_ play the piano.

**Short answers** Questions

Can you play the sax? Yes, I/we \_\_\_\_\_. / No, I/we can't. \_\_\_\_\_ they sing? Yes, they can. / No, they \_\_\_\_\_.

**Contraction** \_\_\_\_ = cannot

#### Linking words: and, but, or

I can play the guitar \_\_\_\_\_ the piano. I can't play an instrument, \_\_\_\_\_ I can sing. I can't speak Spanish \_\_\_\_\_ German.

#### ► Answers and Practice

Language File pages 115-116



#### **21st CENTURY WORLD**

# Keep still

#### **Giving instructions**

Imperatives
Definite article



### Video Call User Guide Choose your problem

- The picture isn't great
   Make sure your webcam is on.
   Keep still and don't move around.
   Check there's light on your face

  | dan't git with your back to
  - don't sit with your back to a window.
- The sound isn't great

Go to Menu, select Audio and check the microphone and speakers.

Don't speak a long way from the microphone.

#### 1 OPENER

This lesson is about video calls and phone calls. Guess: Which of these words are in the lesson?

code computer dial father hair jeans menu microphone number select swim webcam

#### 2 READING

#### Read the dialogue and the User Guide. What's Pierre's problem and what's the solution?

PIERRE Wow! Your school has really good computers.

ADAM Yes, that's a new laptop.

PIERRE Lucky you! Can I make a video call to my family in Switzerland?

Adam Yes, of course you can.

Pierre Adam – there's something wrong. I can see my mum but she can't see

me. The picture isn't very good.

ADAM Don't worry – look at the User Guide.

PIERRE OK ... the User Guide is open.

ADAM Now check the webcam.

PIERRE The webcam is on.

ADAM Right – so it isn't the webcam. But there's no light on your face. Come

and sit over here with the laptop.

PIERRE Hey, the picture's great now! Thanks a lot.

ADAM No problem. Say hello to your mum from me.

#### **3** AFTER READING

True or false? Correct the false sentences.

- 1 For a good picture, make sure there is no light on your face.
- 2 To check the sound, go to Menu and select Audio.
- 3 Don't speak near the microphone.
- 4 Pierre has a new laptop.
- 5 Pierre can see and talk to his mother in Switzerland.

Your response Is there a webcam on a computer at your school or at home? Can you make video calls?

#### 4 LISTENING

☐ 1.38 Listen to Katya and Mrs Fry, Emily's mother. Tick (✔) what Mrs Fry says.

1  $\square$  Use your mobile.

Don't use your mobile.

2 You can use our phone. You can't use our phone.

3  $\square$  First, dial the international code.

First, dial the national code.

4 ☐ Dial 006. ☐ Dial 007.

5  $\square$  Dial the first number of the area code.

Don't dial the first number of the area code.

6 Then dial your parents' number.

☐ Then dial your number.

**Extension** Tell each other how to make a call from Britain to your home.

#### **5** PRONUNCIATION

1.39 Listen and write these words in the correct column.

about address around hello menu message mobile number parent picture select today tonight webcam



Now listen and check. Repeat the words.

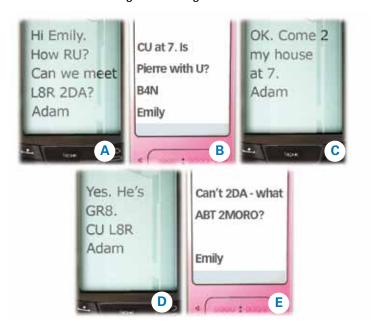
#### **READING**

6 Match the text message abbreviations with the words.

 $UR = you are \quad 2B = to be \quad THX = thanks$ 

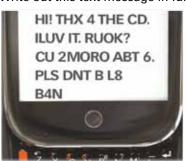
2DAY 2MORO
ABT B4N BF CU
EZ GF GR8 IC
ILUVU L8 L8R
2NITE NE PLS
RUOK SOME1

about any are you OK? boyfriend bye for now easy girlfriend great late later I love you I see please see you someone today tomorrow tonight Put these messages in the right order. A is the first one.



#### 8 WRITING


Write out this text message in full.



Hi! Thanks ...

LANGUAGE WORKOUT
Complete.
Imperatives Go to Menu. Keep still the microphone. Don't move around sit with your back to a window.  Contraction = do not We use the imperative to give instructions.
Definite article Dial the international code. What's the number? Check the microphone.  Answers and Practice Language File page 116





#### 3 LISTENING

1.41 Listen to Emily talking about her favourite band and complete the questionnaire. What's your favourite band? Black Eyed Peas

How many members are there?

Where are they from?

What's your favourite song?

What's special about the band?

What's their website address?

What's on the website?

#### 4 SPEAKING

Ask two other students about their favourite bands. Use the questions in the questionnaire and write down the answers.

What's your favourite band?

#### **5** WRITING

Use your notes from exercise 4 to write a paragraph about another student's favourite band. Use the text in exercise 2 to help you.

# LEARNER INDEPENDENCE

6 Classroom English: Ask and answer.

#### Making requests

Excuse me, can I ...

ask a question,
open a window,
close the door,
borrow your book,
leave the room,
get a drink of water,
go to the toilet,
go home,

please?

Yes, of course you can.

No, I'm sorry, you can't.

Now make and reply to requests about these things.

bag bicycle calculator dictionary mobile pen umbrella watch

Can I borrow your ...?

Yes, of course you can.

No, I'm sorry. It's at home.

7 Add these sections to your vocabulary notebook.

Clothes Musical instruments

8 O 1.42 Phrasebook: Find these useful expressions in Unit 2. Then listen and repeat.

Never mind!
Any questions?
See? Lucky you!
Yes, of course you can.
There's something wrong.
Don't worry.
Thanks a lot.
No problem.
It's really cool.

#### Which expression:

- a is a reply to a request?
- b means that there's a problem?
- c means that you like something very much?
- d is a reply to 'Thanks a lot.'?



# Inspiration EXTRAL

#### **PROJECT**

Personal web page

Hi!

My name's Merel and I'm 14. My birthday's on 20th January. I have two brothers, Wim and Pieter. Wim's 12 and Pieter's 15. I'm from Antwerp in Belgium. I have lots of friends at school and my best friend is Saskia. My favourite clothes are jeans and my pink pullover. My favourite things are my bicycle and my dog, Pluto. My favourite band is the indie group,

Florence and the Machine. I can play the guitar and

speak three languages: Dutch, French and English. Something special about me? I can cycle 50 kilometres!

Make a list of information to include in your personal web page, for example:

> Name Age Birthday Family Where you live Friends Favourite clothes and colours Favourite band/singer Favourite kind of music Favourite things Things you can do Something special about you

- Write the text for your web page, read it carefully and correct any mistakes.
- Design your web page. Draw pictures and add photos. Show your personal web page to other students.



#### Game NOUGHTS AND CROSSES

- Form two teams: Team O and Team X.
- Teams take turns to choose a square. They say and spell a word in the category, for example:

Colours - blue, B-L-U-E.

- A correct answer wins the square for that team – O or X.
- The first team to get a line of three Os or three Xs in any direction wins the game.

Colours	Clothes	Family
Countries	Music	Languages
Possessive adjectives	Months	Mobile phones

#### **Puzzle**

#### Read and find the word.

You can find my first in *good* and in *game*My second is in *number* but it isn't in *name*My third is in *sing* but it isn't in *song*My fourth is in *right* but it isn't in *wrong*My fifth is in *cap* and *jacket* and *jeans*My sixth is in *red* and *brown* and *green*My whole is something you can play
What's the word – can you say?

#### **REVISION**

**LESSON 1** Write eight words for colours.

<u>Colours</u> green

LESSON 2 Make a list of action verbs.

swim, ride, ...

Now write true sentences with can and can't and action verbs.

I can swim 1,000 metres. I can't ride a moped.



LESSON 3 Make a list of words about using a phone.

dial, international code, ...

LESSON 4 Look at the completed questionnaire in exercise 3 on page 31 and write a paragraph about Emily's favourite band. Use the text about Linkin Park to help you.



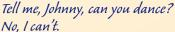
#### **EXTENSION**

in New Inspiration 1. Write short descriptions of the people.

Katya has an orange top, blue jeans and white shoes.

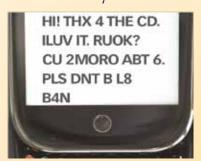
LESSON 2 Write an interview between you and a famous person.
Ask what he/she can and can't do.





LESSON 3 Write instructions and commands you can hear in your English class.

Open your books. Don't use mobile phones in class.



Write out a song by your favourite band with some words missing. Ask another student to listen to the song and complete the words.

#### **YOUR CHOICE!**

#### **STAR PROFILE**

 Write a profile of your favourite star (film, music or sport). Think about:

Birthday Hair and eyes Favourite music Favourite clothes and colours Something special Website

- Draw pictures or find photographs from magazines or the Internet for your profile.
- Show your Star Profile to another student.

#### **DICTIONARY SEARCH**

- Use two dictionaries an English-English dictionary and a bilingual dictionary.
- Look up words for clothes in the bilingual dictionary.
- Find definitions of the same words in the English-English dictionary and write them down.
- Show the definitions to another student and ask them to guess the words.
- Add the new words to the Clothes section of your vocabulary notebook.



# REVIEW

#### **UNITS 1-2**

Read and complete. For each number 1–10, choose word A, B or C.

#### **Mobile World**

Lots of mobiles have cameras, so you can take \_\_1 with your phone and send them to your friends. You \_\_2 \_\_ also make and download videos. And lots of mobiles \_\_3 \_\_ MP3 players too, so you can \_\_4 \_\_ to music by your \_\_5 \_\_ band.

In some countries phone calls from a mobile can <u>6</u> expensive, so people send <u>7</u> messages. Students can't have mobiles in UK school classrooms – they text each other with the answers to the teacher's <u>8</u>!

With a smartphone you  $\underline{\phantom{0}9}$  also send email, surf the web and download apps (applications). So you can have Facebook, Flickr or YouTube on your  $\underline{\phantom{0}10}$ , as well as games and e-books. And in the future? A mobile which can check how you are and call a doctor!



1	A	places	E	picture	es	C	numbers
2	A	are	E	can		C	have
3	A	are	E	is is		C	be
4	A	play	E	sing		C	listen
5	A	silly	E	lucky		C	favourite
6	A	is	E	B be		C	are
7	A	phone	E	song		C	text
8	A	calls	E	8 texts		C	questions
9	A	can	E	has		C	have
10	A	phone	E	compu	ıter	C	website

#### Write questions and answers.

Pierre/14 ✓

Is Pierre 14? Yes, he is.

Pierre/15 X

Is Pierre 15? No, he isn't.

- 1 Emily/14 ✓
- 2 Jake/from Spain X
- 3 Adam and Emily/English 🗸
- 4 Machu Picchu/in Switzerland X
- 5 Katya/from Russia ✓
- 6 Pierre/from Brighton X
- 7 Emily and Teresa/sisters X
- 8 October/the tenth month 🗸

	3	Comple	te the	questions
--	---	--------	--------	-----------

1	What your?
	Teresa Navarro.
2	Where you?
	Valencia in Spain.
3	How old you?
	I'm fifteen.
4	What your mum's name?
	Luisa.
5	Who your favourite singers?
	,

#### 4 Complete with this, that, these or those.

Rihanna and Katy Perry.

1	Is your umbrella over there?
2	Emily, is my friend Jake Nice to meet you
3	Here are the maps, and are copies of the
	programme.
4	Are your bags over there?

#### 5 Write the plural form of the nouns.

1	a friend	7	an address
2	a street	8	a family
3	a city	9	a month
4	a watch	10	a country
5	a person	11	a camera
6	a photo	12	a tissue

#### 6 Complete with possessive adjectives.

1	Adam: This is sister name is kuby.
2	Emily: 'Mr Ward is a teacher first name is
	David.'
3	Adam: 'Is that girl your friend? What's name?'
4	Mr and Mrs Campbell: ' address is 8 Hill Street.
5	Pierre: 'I have the Campbells' address, but what's
	phone number?'
6	Teresa: 'I have a cat.' Emily: 'What's name?'

#### 7 Complete with the correct form of have.

1	He two sisters.
2	I a red phone.
3	They brown hair.
4	We two Russian friends
5	My father blue eyes.
6	She black shoes.

#### 8 Write questions and answers.

Jake/speak Russian X/speak Spanish ✓ Can Jake speak Russian? No, he can't. Can he speak Spanish? Yes, he can.

- 1 Emily/play the guitar \( \sqrt{play} \) the drums \( \sqrt{X} \)
- 2 they/swim 5km **X**/run 5km ✓
- 3 Pierre/ride a horse **√**/iron a shirt **X**
- 4 you/send a text message on a mobile **✓**/burn a CD on a mobile **✗**
- 5 Katya/speak French 🛮 / understand French 🗸
- 6 she/read a book **√**/read music **X**

#### Write requests beginning Can I ...?

You can use my phone.

#### Can I use your phone?

- 1 You can close the window.
- 2 You can phone your parents.
- 3 You can see the photos.
- 4 You can borrow my jacket.
- 5 You can listen to my MP3 player.
- 6 You can use my camera.
- 10 Complete with *Don't* where necessary.

## **Notes for Exchange Students**

- 1 \_\_\_\_\_ remember to ask for help.
- 2 \_\_\_\_\_ phone your parents.
- 3 \_\_\_\_\_ use a mobile in class.
- 4 \_\_\_\_\_ listen to Mr Ward.
- 5 \_\_\_\_\_ sing in class.
- 6 \_\_\_\_\_ forget the welcome party!

#### **VOCABULARY**

11 Complete with these words.

	message past sister surname	
1	Anna is Katya's	
	What's the time? – It's half twel	ve.
3	It's nice to you.	
4	What's your name and?	
5	This is her bag.	
6	Petrova is Katya's	

address birthday favourite meet

- 7 It's my \_\_\_\_\_ today.
- 8 He can send a text \_
- 12 Match these words with their definitions.

bicycle brother century clock December German grandmother January London population

- 1 Your mother's mother.
- 2 Opposite of sister.
- 3 The first month.
- 4 The twelfth month.
- 5 They speak this language in Switzerland.
- 6 It's the capital of England.
- 7 You can ride it.
- 8 One hundred years.
- 9 It tells you the time.
- 10 The number of people in a country.

#### 13 Match the verbs in list A with the words and phrases in list B.

	A	В
1	cook	the drums
2	dial	home
3	go	a horse
4	iron	a joke
5	lift	a meal
6	play	your name
7	ride	a number
8	send	a shirt
9	spell	ten kilos
10	tell	a text message

#### 14 Find the odd word.

- 1 hundred button thousand million
- 2 trainers jacket shirt pullover
- 3 clock calculator phone umbrella
- 4 brown new pink green
- 5 Spain French German Italian
- 6 drum camera guitar saxophone
- 7 mother sister brother boyfriend
- 8 wallet bag comb rucksack

#### LEARNER INDEPENDENCE SELF ASSESSMENT

Look back at Welcome! and Lessons 1-3 in Units 1 and 2.

Нс	ow good are you at?	√Fine	? Not sure
1	Introducing yourself and others Workbook pp2—5 exercises 1—6, and p00 exercise 1		
2	Talking about possessions Workbook pp6–17 exercises 1–4 and p8 exercises 3 and 4		
3	Telling the time Workbook p9 exercise 10		
4	Describing places Workbook p9 exercise 7		
5	Talking about your family Workbook pp10–11 exercises 1, 4 and 5		
6	Describing people Workbook pp18–19 exercises 1 and	5	
7	Talking about ability Workbook pp20–21 exercises 1–5		
8	Giving instructions Workbook pp22–23 exercises 1–4		

Not sure? Have a look at Language File pages 114-116 and do the Workbook exercise(s) again.

Now write an example for 1-8

1 This is my friend Pierre.