

Vocabulary





1 Listen and read. Where is Jack?





Find and write.



left adverb In the direction \leftarrow .

preposition In the middle of two things.

_ *adverb* Go into the park and out the other side.

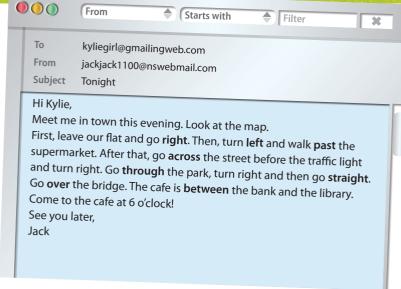
adverb Go from one side of the road to the other side.

__ adverb Go from one side of a bridge to the other above a road or river.

____ *adverb* Not left, not right: forward in a line.

 $_$ adverb In the direction \Box .

_ *adverb* Go near something but do not stop.





3 Ask a friend.

- **1** Where are you sitting? Use between.
- 2 Look to the right. What can you see?
- **3** What buildings do you go past on your way to school?
- 4 Do you walk through the playground on your way to school?
- 5 Do you know how to walk across a street safely?
- 6 Look straight ahead. What's in front of you?
- 7 Does your street go over or under a bridge?



Listen and read. Why does Jack want to go to the airport?

Kylie: OK. The cafe is between the bank and the

library ... Excuse me. Where's the cafe?

Go straight. Then go over the bridge. It's on Man:

the left.

Kylie: Great. Thank you.

Jack: Hey, Kylie! Look! I have two plane tickets.

Kylie: Two?

Jack: Yes, we're going to fly around the world!

Kylie: We? Wow! That's cool.

Jack: Excuse me. Can you tell me the way to the airport?

Woman: First, go right at the traffic light. Then, turn left after the

cinema. Drive past the mall and pass through the town. After that, go over the bridge and past the fields. The

airport is on your right.

Jack: Thank you. Let's go! You are coming with me, aren't you?

Kylie: Of course I am!



Discover Grammar

Where	does	Kylie	want t	00.0	firct?
wnere	aoes	rviie	want t	o ao	Hrst:

What directions does she receive?

Answer the questions.

- 2 3 What does she say to the person who
- gives her directions?
- Does Jack know the way to the airport?
- How does he ask the way to the airport?
- Are the directions to the airport easy or difficult?

a)	Look at Activity 1 again.				
	Find two ways of asking for directions				
	1				

Underline the responses.

b) Tick (**✓**).

Which form of the verb do we use when we give directions?

Imperative (turn / go / make)

The -ing form (leaving / going / making)



Talk to a friend.

Look at the map in Lesson 1. You are at the library. Ask your friend for directions to different places.

Where's the ...?

Can you tell me the way to the ...?

Go straight. It's next to the cafe.



Reading

Comprehension • Scanning • Inferring



Listen and read. Mark the routes on the map using different colours.

Walking bus

Walking to school is good for you, but it's dangerous, too. A group of parents wants to start a "walking bus" to school. Two parents will walk through town. They will meet children at their houses in town and they will walk to school together. It will be safe, healthy and fun!

Lesson '

Do you live in town?

Do you want to come on the "walking hus"?

Please draw your route on the map and complete the questionnaire.

Name: Patrick Parsons Address: 10 Main Street, New Town, Ohio 30021 Name: How to you get to school? by bus by car on foot Give directions from your house:

First, walk along Main Street. Then, go across the street and walk through the park. Then turn left onto New Road. Walk past the fire station and the library. Go across the street.

The school is on the right.

Would you like to use the "walking bus"? Yes No







- Why is the "walking bus" safe?
- How many parents will walk to school?
- Who walks through the park?
- Would you use the "walking bus"?



Emily Jones

Address: 35 Market Street, New Town, Ohio 30021

How to you get to school? by bus by car on foot Give directions from your house:

Drive along Market Street. Turn left onto Main Street. Then, drive along the street and turn right onto Town Road. Drive past the fire station and turn left onto New Road. The school is between the store and

the field

Would you like to use the "walking bus"? Yes No







Process Writing

Giving directions in a questionnaire

1 Task.

You are going to complete a questionnaire about how you get to school.

How do you get to school? By bus / by bicycle / on foot / by car / other ______

2 Think about structure and content.

Read the strategies and find other examples in the questionnaires on page 8.

1 Write your name and address: Patrick Parsons, 10 Main Street ...


2 Use imperative verbs:

walk

make

90

- Write short, clear directions in order: First, walk along ... Then, go across ...
- 4 Give the location at the end:
 The school is on the right.



3 Plan.

- 1 What's your address?
- 2 Which imperatives are you going to use in your directions?
- 3 Which adjectives, adverbs and prepositions are you going to use?
- 4 Name the streets you walk down and the buildings you pass on the way.
- 5 What is the location of the school?
- 6 Would you like to walk with the "walking bus"?

Writing File 1



Write and share.



Use your answers from Activity 3 to complete the questionnaire using your *Writing File* worksheet.

Exchange your questionnaire with your classmates.

Workbook page 7



Vocabulary



Listen and read. Where might you see information like this?

2

2 Find and write.

This beautiful globe has a light inside. It shows the countries in different colours. The globe stands on three legs and comes with a compass showing north, south, east and west. It's a fantastic gift for a young explorer!





Listen to the song. Number the verses.



We Share the Same World

Now spin the globe, Spin it round fast. Look for your country. Did you see it go past?

Do you know your address?
Can you write it down?
Can you find your street
On a map of the town?

On a map of your country, What can you see? Is your city in the west, In the north or the east?

We live in different places
All over the globe.
But we're all people.
We share the same world.
(chorus)





Listen and read. Where does Kylie want to go?

Jack: OK ... So now that we have our suitcases, where do

you want to go?

Kylie: I want to go to the United States.

Jack: The United States is a big country, Kylie. Where do

we want to go first?

Kylie: Let's go to California. **Jack:** Is that near New York?

Kylie: No! California is in the west. New York is in the east.

Look at this map.

Jack: Oh yes! What do you want to do in California?

Kylie: I want to go to Disneyland.®

Jack: Great idea! When do we want to leave?

Kylie: Look! Flight 305 leaves at one o'clock. Let's go right

now!



Discover Grammar

- a) Read Activity 1 again.
 Underline the questions with want. Circle the answers.
 What word comes between want and the verb?
- **b)** Tick (**✓**).

We use want when asking about:

someone's preferences

someone's appearance

2 Answer the questions.

- 1 Which country does Kylie want to go to?
- 2 Where do they want to go first?
- 3 Does Kylie want to go to the east or the west?
- **4** What does Kylie want to do in California?
- 5 When do they want to leave?



Talk to a friend.

Look at the map of the United States in Activity 1. Talk about where you want to go.



Let's visit -- E

1 Read and complete.

My day at Disneyland®

We went to Disneyland in California! It was great.

In the morning, we walked through the theme park to Sleeping Beauty's castle and we met real Disney characters inside.

We walked to the lake and took a pirate boat ride across the water to the island.


At lunch time, we took the train around the park and stopped at a restaurant.

Then, we went on a boat ride in the theme park.

In the afternoon, we watched a show at the theatre and we saw Mickey Mouse and our favourite Disney characters singing and dancing.

At the end of the day, we went to the shops on Main Street and I bought a cute Disney toy.

Disneyland's motto is "The happiest place on Earth," and it's true! We didn't want to leave.



Name of theme park	Where is it?	What can you do there?
Disneyland		Go to the stores

Think Twice

- Read and circle.
 Sleeping Beauty lives in a house.
 True / False
- 2 What do you want to do at Disneyland®?





Project Time



1 Plan.

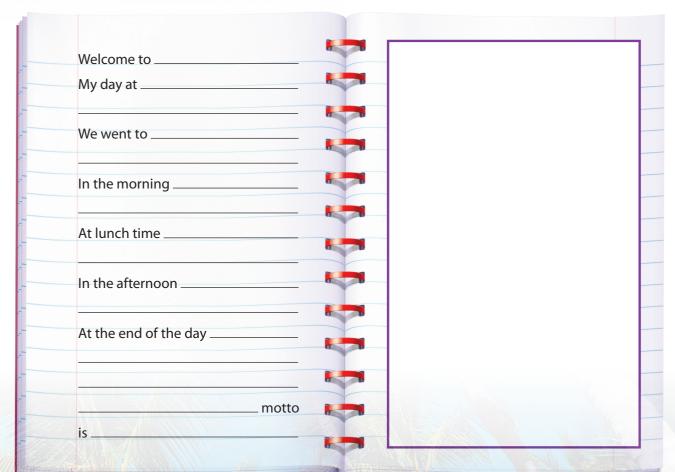
- Work in a group of three. You will create a poster about a theme park in your country or invent your own theme park.
- Decide on the type of theme park: animal safari / amusement park / science museum / water park.

Name of theme park
Where is it?

What can you do there?

2 Do.

Use the model below to create a poster. Add pictures.



3 Show.

Show your poster to the class.

Workbook page 10



1	Look and read	. Choose the	correct words and	write them	on the line
	Look and read	. Choose the	correct words and	write them	on tr

south left globe past compass

The opposite of right.

Go near something but do not stop.

The opposite of north.

You hold it in your hand. It helps you find your way.

5 A sphere that is a model of the world.

2 Look and write yes or no.

I leave my flat and go over the bridge.

The supermarket is across from my flat.

The park is between the bank and the library.

4 The cafe is between the supermarket and North Street.

5 You go straight down my street to the library. It's past the bank.



3 Complete the conversation.

Jack: So here we are in Disneyland®. _____ do you want to go?

Kylie: I ______ to go on a ride.

Jack: There are lots of rides in Disneyland. Which one do you want _____ go on first?

Kylie: I want to go on the pirate boat ride first. Then I want to _____ in the Mickey Mouse Diner.

Jack: Is that on Main Street?

Kylie: Yes, it's _____ the park and the bank.

	5
Total	

I can ask for and give directions.	

I can describe a theme park.

I can ask people about their preferences.



