




- Colour the house and Mummy, Daddy, brother, sister and baby.
- Cut out the members of the family along the block lines.
- Listen to your teacher and put the family in the correct room, e.g. Put Daddy in the bathroom.








Patch the Puppy 2



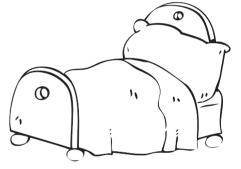


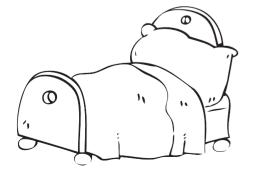




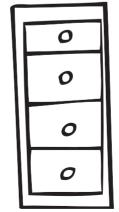
















Patch the Puppy © Joy Morris and Joanne Ramsden 2007. Published by Macmillan Publishers Limited. This page may be photocopied and used within a class.

- Circle the furniture that does not belong.
- Point to each row and say the room to which the furniture belongs.





Patch the Puppy 2



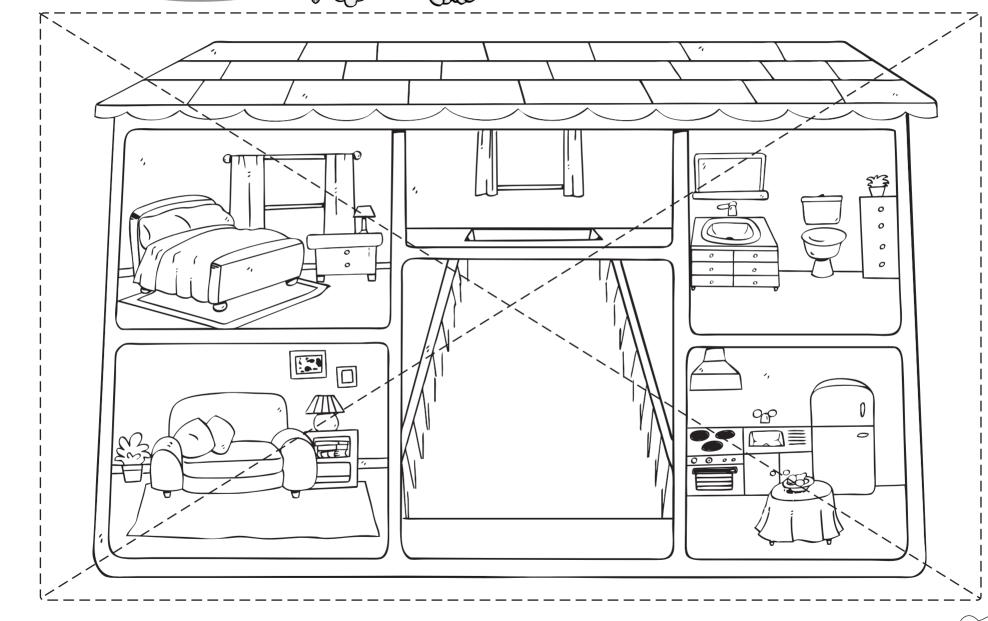
- Colour the furniture.
- Cut out the furniture along the dotted lines.
- Put the furniture in the correct room.
- Sing the **Rooms song** CD2 (*) track 5 and point to the rooms.







Patch the Puppy 2



- Colour the rooms in the house.
- Cut along the dotted lines to make a jigsaw.
- Put the pieces together to make the rooms of the house.
- Sing the **Up the stairs song** CD2 (a) track 1 and point to the rooms.

