




- Colour the snake, elephant, tiger, monkey and crocodile.
- Cut along the dotted lines and fold along the block line to make a flap book.
- Work in twos. Use the worksheet to play **Quick flash** or **What colour is it? chit chat routine** © CD2 track 22.



- Colour the heads and cut along the dotted lines.
- Stick the heads on the correct animal.
- Colour the rest of the animal.
- Sing the **Please don't eat me song** CD2 (§) track 18 and point to the animals.



Patch the Puppy ' Joy Morris and Joanne Ramsden 2007. Published by Macmillan Publishers Limited. This page may be photocopied and used within a class.





- Colour the flowers different colours (red, yellow, blue, pink or brown).
- Work in twos. Point to a flower and play the **What colour is it? chit chat routine** CD2 (track 22.

5 Patch in the jungle

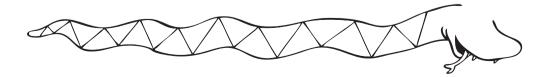


Patch the Puppy 2









- Complete the tiger, elephant, snake and monkey.
- \bullet Sing the Jungle song CD2 $\ensuremath{\textcircled{\scriptsize{}}}$ track 13 and point to the animals.